

FY2020 Full Year **Results Presentation**

Barry Irvin – Executive Chairman Paul van Heerwaarden – CEO Pete Findlay – CFO

Greater Good



Key message

- } Managing COVID-19
- } Continued Revenue growth
- } Significant cash generation/debt reduction
- Successful commission of Koroit lactoferrin facility
- } Implementation of organisation and process review
- } Rationalisation of processed cheese capacities
- } Stabilised dairy environment
- 3 Ongoing investment in new product development



Values





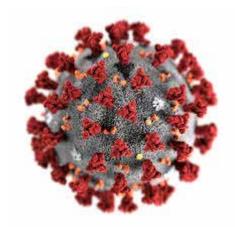






COVID-19

- } First priority is safety
- Working closely with government and all relevant stakeholders
- Internal COVID-19 management team
- COVID-19 management plan across all sites and entire supply chain
- In excess of 500 staff working from home
- Food service market significantly impacted
- Increased retail sales
- Ingredients supply chain remains stable
- Diagou channel disruption impacting nutritional demand

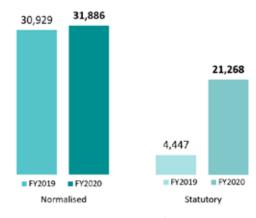




Performance highlights

- Revenue increased by 5% to \$1.5 billion
- Operating cash flow \$138 million
- Net debt reduction by \$52 million to \$236 million
- } Export sales increased 15% to \$523 million
- Inventory reduction by \$15 million to \$257 million
- Normalised EBITDA decreased by 2% to \$103.0 million







Profit after tax (\$'000)

Total dividend per share (cents)

Reconciliation of normalised result

Consolidated Period Ending 30 June 2020	Per Financial Statements \$'000	Legal Costs \$'000	ERP Costs \$'000	Koroit Acquisition \$'000	Normalised Outcome \$'000
Revenue	1,493,219	-	-	-	1,493,219
Cost of sales	(1,204,171)	-	-	-	(1,204,171)
Gross profit	298,048	-	-	-	289,048
EBITDA	87,824	9,650	5,265	253	102,992
Depreciation, amortisation and impairment	(45,808)	-	-	-	(45,808)
EBIT	42,016	9,650	5,265	253	57,184
Net finance costs	(10,971)	-	-	-	(10,971)
Profit before income tax	31,045	9,650	5,265	253	46,213
Income tax expense	(9,777)	(2,895)	(1,579)	(76)	(14,327)
Profit for the year	21,268	6,755	3,686	177	31,886
Basic earnings per share - cents	9.9				14.9



Balance sheet

	FY2020 \$m	*FY2019 \$m
Cash	22.9	28.8
Trade and other receivables	117.4	179.9
Inventories	257.4	272.6
Property, plant and equipment	454.7	443.3
Intangible assets	548.1	546.1
Total Assets	1,423.4	1,501.2
Trade and other payables	253.4	274.9
Borrowings (net of costs)	258.5	316.1
Total Liabilities	609.4	686.2
Net Assets	814.0	815.0
Net (Debt)/Cash	(236.4)	(288.2)

^{*} See note 32 (Annual Report) for details about restatements.





Cash flow

	FY2020 \$m	FY2019 \$m
Receipts from customers	1,691.6	1,422.1
Payments to suppliers	(1,494.9)	(1,476.8)
Net proceeds from trade receivables facility	(35.4)	188.6
Interest and other costs of financing paid	(11.3)	(20.4)
Income tax paid	(12.3)	(13.3)
Operating activities	137.7	100.3
Proceeds from sale of PPE	5.0	0.2
Payment for acquisition of Koroit	-	(251.2)
Investing activities	(52.6)	(322.9)
Financing activities	(91.0)	229.7
Net (decrease)/increase in cash and cash equivalents	(5.9)	7.1





Strategy





Transformation to becoming 'The Great Australian Food Company'

SECOND TRANSFORMATION

FIRST TRANSFORMATION

2001

SEEKING NEW OPPORTUNITIES

Cooperative founded in 1899

- > Industry deregulation 2001
- > Bega based co-op with strong regional brand
- >Main focus: cheddar manufacture, process and pack
- >Long term Australian supply and license agreement with Fonterra
- > Developing international sales opportunities

2007

BUILDING RELEVANCE



Acquire Tatura

Diversify and grow customers and markets

- > Exposure to strong dairy region
- > Entry into nutritionals, cream cheese and powders
- > Diversification into export markets
- > People and capabilities

2008/09

GROW AND DIVERSIFY



Acquire Strathmerton and Coburg

Increased capacity and further diversify customer base

- >Cut, pack and processing scale
- > Cheddar and mozzarella expansion
- >Long term supply arrangement with Kraft
- > Long term nutritionals supply agreement with Mead Johnson

THIRD TRANSFORMATION

2011

STRUCTURED FOR THE FUTURE



Strength for growth

- > Capital restructure
- > Value release for farmers
- > Well structured for corporate activity
- Acquisition of the remaining stake in Tatura
- Investment in capacity and increased focus on nutritionals and high value dairy products
- > Well established B2B business
- > Developing foodservice and consumer businesses

FOURTH TRANSFORMATION

2017

NEW BUSINESS PLATFORM



Dairy strength enhanced by new categories

- >Major Australian brands (cheese and Vegemite)
- >Major dairy manufacturer
- > Significant consumer goods infrastructure
- > Dairy and food strengthened by combination, market and channel penetration
- > Heritage, reputation and relationships underpin business strength and growth opportunities
- > Opportunity to add further to product portfolio

2019

ACCELERATING GROWTH



Customer and consumer focussed organisation

- > Expanded consumer branded product portfolio in domestic and international markets
- > Accelerated investments in growth and innovation
- > Continuous improvement and rationalisation of manufacturing footprint
- Aligning our manufacturing footprint with milk supply
- > New strategic alliances



Growing and diversifying our branded business

Pre 2017

Limited investment in brands

Fonterra responsible for Bega brand in Australia

Long established international branded presence via distributors

Minimal direct investment in supporting brands

Reliance on large contract manufacturing relationships

Now

Building brand growth engine

Extension of Bega brand into new categories

Vegemite acquisition

Developing sales and marketing capability

Re-investment in brand portfolio and innovation

Strengthening international presence

Our focus

Increase brand organic growth rate

Improve branded margins

Expand brand portfolio

2023

Strong brand platform for future growth

Strong portfolio of brands

Balanced top and bottom line brand growth

Strong brand capability extended across multiple geographies and categories

20%

Branded sales





Branded sales

Diversifying and value adding our milk pool

Pre 2017

Concentration of milk pool regions

Core dairy infrastructure located at Bega and Tatura

Each region likely to be impacted by drought conditions at the same time

Coburg cheese plant constrained

Nutritional business reliant on small number of high volume customers

Now

Infrastructure diversity and rationalisation

Acquisition of Koroit and divestment of Tatura dryer

Toll processing and capital efficiency

Dairy manufacturing integrated between key sites to maximise value of milk

Expanded nutritional capacity and customer base Significant global producer of lactoferrin

Our focus

Diversified milk regions

High value dairy ingredients directed to branded consumer goods

Dairy ingredients transformed to nutritional products

2023

Majority of milk destined for value added products

Network of facilities in sustainable milk regions

Dairy products supporting high value brand portfolio

Growth in international branded consumer and food service business

Diversified Australian and international customer base High value micronutrients

New segment reporting

Dairy ingredients

- } Milk processing
- Business to business dairy ingredient sales (Australian and international)
- } Dairy nutritionals

Consumer packaged goods

- } Secondary processing
- Retail and food service brands
- Retail packaged goods (including private label and third party packaging)






New segment reporting


	FY2020 \$'000	*FY2019 \$'000
Sales to external customers in Australia		
Branded	649,842	612,944
Bulk	319,900	352,303
Total Sales to external customers in Australia	969,742	965,247
Sales to external customers in other countries		
Branded	228,726	209,189
Bulk	294,751	245,516
Total sales to external customer in other countries	523,477	454,705
Total sales to external customers	1,493,219	1,419,952

^{*} See note 32 (Annual Report) for details about restatements.



Commercial operations





Group sales







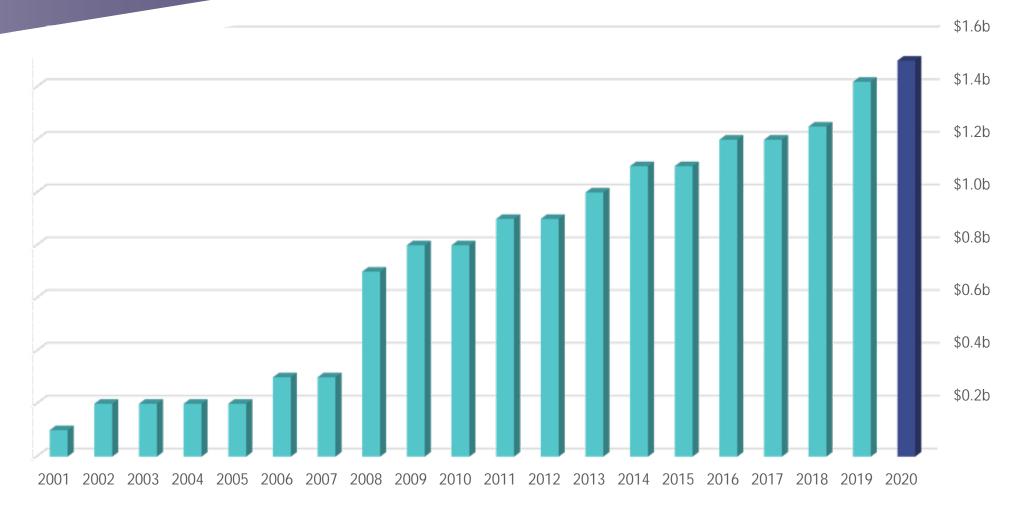












Strong growth in domestic grocery market

- } Domestic retail grocery market grew by 10.5% in FY2020
- } Spreads category growth of 9.8% (5.8% volume growth)
- } Vegemite growth of 4.8%
- } Bega Peanut Butter growth of 14.3% across both core and Simply Nuts range
- } Cheese category growth of 11.7% (4.2% volume growth)
- Stronger in last four months due to impact from COVID-19 (pantry filling and reduced promotional spend)
- Farmers Table butter continues strong performance





Launch of new brands and products

- B honey brand with Australian sourced honey and development of Purple Hive Project launched in May
- Happi baby and kids nutraceutical range containing lactoferrin launched in February
- 3 40% Less Salt Vegemite launched in March
- Simply Nuts 650g large jar and dark roast products launched in May
- Increased royalties from Vegemite brand through licensing and ecommerce store







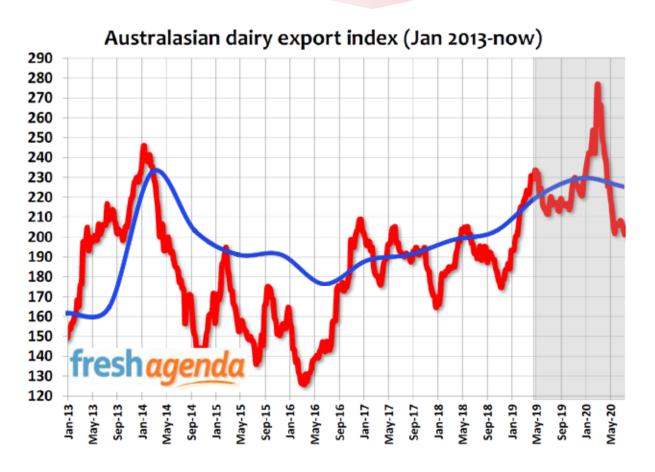
Dairy Nutritionals

- Strong growth with new customers for goat formula and in South East Asian markets
- Anticipate reduction in demand following short term increase in demand related to COVID-19
- 3 Diagou channel impacted following COVID-19
- Progressed commissioning of Koroit lactoferrin facility and commenced supply





Dairy commodity and farm gate milk prices



- Improved seasonal conditions in 2H FY2020
- Milk supply outlook positive
- Successful implementation of new dairy code of conduct
- Highly competitive milk procurement environment
- Export trend index global commodity prices and Australian currency impact Source: freshagenda
- Bega Cheese southern farm gate milk price trend
 FY2019 opening milk price \$5.85 per kg milk solids
 FY2020 opening milk price \$6.75 per kg milk solids

Operations review

- Organisation and process review
- Secondary manufacturing footprint
- Factory optimisation
- Logistics
- Common ERP platform
- Lactoferrin plant at Koroit



Approach to Corporate Social Responsibility

our focus is on the five areas where we can have the greatest impact

Aligned with the United Nations Global Compact



Food nutrition



Diversity, inclusion and equality





Greenhouse gases





Packaging sustainability





Water sustainability





Highlights FY2020	Highlights FY2020	72020 Highlights FY2020 Highlights FY2020		Highlights FY2020	
Commenced implementation of our new Nutrient Profiling Standard	27% of women in management positions	Continued implementation of our Energy Roadmap with 80% of energy submetering completed	Early adoption of the Australasian Recycling Label	Re-using 39% of water from manufacturing operations for irrigation on farms	
Launched 40% Less Salt Vegemite	Dedicated diversity training of 60 members of Bega's leadership team	\$822,000 of capital works projects dedicated to energy efficiency improvements	Adoption of a revised Packaging Sustainability Policy	Commenced development of a Water Management Capability program	
Vegemite fully certified by Vegan Australia	Established a Diversity Roundtable led by the CEO	Greenhouse gas emissions maintained at FY2019 levels through the purchase of Australian Carbon Credit Units generated through storage in soils on dairy farms	Reduced waste intensity from 9.69 kg/t to 8.48 kg/t	Saved 613,000 litres of water per annum in Vegemite production	
Released our Company Action Plan under the Responsible Children's Marketing Initiative	Developed a Diversity and Inclusion Blueprint for the business	Saved 14,000 gigajoules of energy per annum at our Tatura site	On track for 20% of cheese slice clamshell packaging to 100% recycled plastic by the end of 2020 calendar year	Saved 20 million litres of town water per annum from our plant in Koroit	

Where are we today?

- Transition to diversified brand food company well progressed
- COVID-19 varying impact on market channels
- Supply chain and operational issues due to COVID-19 under control
- Global uncertainty related to dairy demand
- Stabilised milk procurement environment
- **Business improvement initiatives well progressed**
- Awaiting the outcome of legal cases with Fonterra and Kraft



Our priorities

- Investment in brands and markets
- } Focus on cash generation and costs
- } Leveraging and rationalising existing assets and product capacities
- Protect and diversify current milk supply
- Phase 2 of operational process review optimizing new ERP system
- Remain open to further dairy industry consolidation opportunities







Disclaimer

The following disclaimer applies to this presentation and any information provided in this presentation (Information). You are advised to read this disclaimer carefully before reading or making any other use of this presentation or any Information.

This presentation has been prepared by Bega Cheese Limited ACN 008 358 503 (Bega Cheese) on information available at the time of its preparation. The Information is in summary form and does not purport to be complete. Except as required by law, no representation or warranty, express or implied, is made as to the fairness, accuracy, completeness, reliability or correctness of the Information, opinions or conclusions, or as to the reasonableness of any assumptions.

Certain statements, particularly those regarding possible or assumed future performance, costs, returns, prices, potential business growth, industry growth or other trend projections, and any estimated company earnings or other performance measures, are, or may be, forward looking statements. Such statements relate to future events and expectations and as such involve unknown risks and uncertainties, many of which are outside the control of or unknown to Bega Cheese and its officers, employees, agents or associates. Actual results, performance or achievement may vary materially from any forward looking statements and the assumptions on which those are based, and such variations are normal and to be expected.

The Information also assumes the success of Bega Cheese's business strategies. The success of the strategies is subject to uncertainties and contingencies beyond Bega Cheese's control, and no assurance can be given that the anticipated benefits from the strategies will be realised in the periods for which forecasts have been prepared or otherwise. Given these uncertainties, Bega Cheese cautions investors and potential investors not to place undue reliance on these forward-looking statements.

The Information may be changed at any time in Bega Cheese's absolute discretion and without notice to you. Bega Cheese undertakes no obligation to revise the forward looking statements included in this presentation to reflect any future events or circumstances, except as required by law or any relevant regulatory authority.

The release, publication or distribution of this Information in jurisdictions outside of Australia may be restricted by law and you should observe any such restrictions. This Information does not constitute investment, legal, accounting regulatory, taxation or other advice and the Information does not take into account your investment objectives or legal, accounting, regulatory, taxation or financial situation or particular needs. You are solely responsible for forming your own opinions and conclusions on such matters and for making your own independent assessment of the Information. You are solely responsible for seeking independent professional advice in relation to the Information and any action taken on the basis of the Information. No responsibility or liability is accepted by Bega Cheese or any of its officers, employees, agents or associates for any of the Information or for any action taken by you on the basis of the information.

